



16020 Linden Ave North, Shoreline, WA 98133, USA

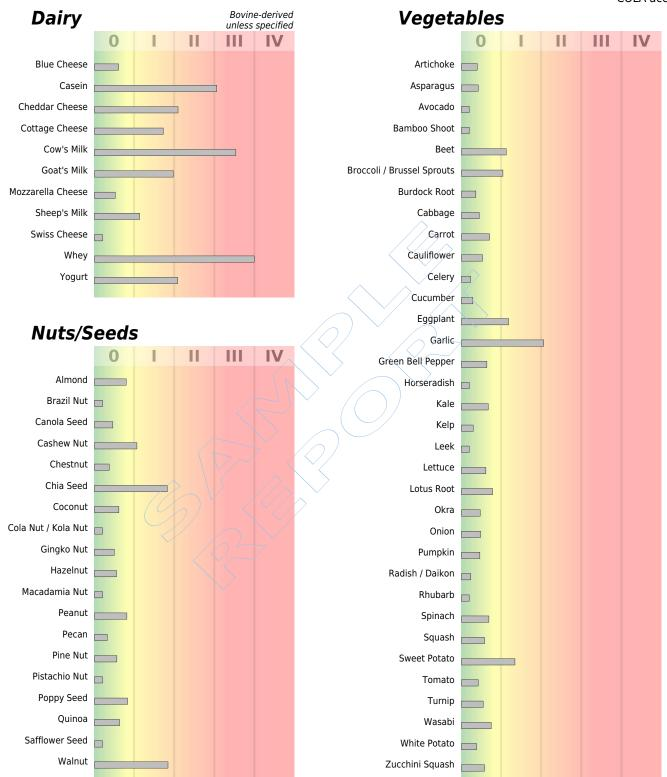
Provider: Sample Report Patient:

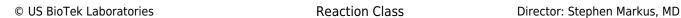
Accession #: Collected: Sex: Age: Received: **Sample Type:** DBS **Date of Birth:**

Completed:

CLIA #: 50D0965661 COLA accredited

IgG [









208 Food Panel: IgG

Director: Stephen Markus, MD

Complete Report

US BIOTEKLABORATORIES

Provider: Sample Report

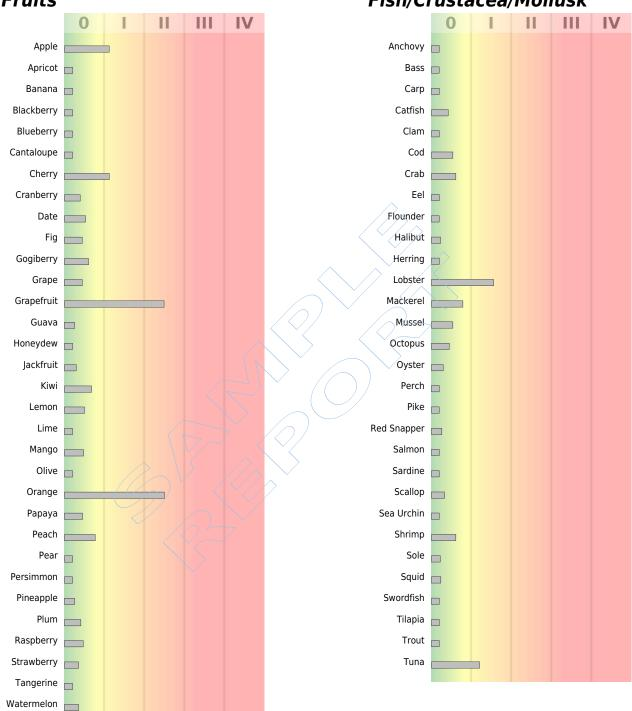
Patient:
Accession #:
Collected:

Sex: Age: Received: Sample Type: DBS
Date of Birth:
Completed:

IgG _____

CLIA #: 50D0965661 COLA accredited

Fruits Fish/Crustacea/Mollusk



© US BioTek Laboratories

Reaction Class

O I II IV
Very Low Moderate High Very High



208 Food Panel: IgG
Complete Report

US BioTek

August de la composition del Composition de la C

Provider: Sample Report

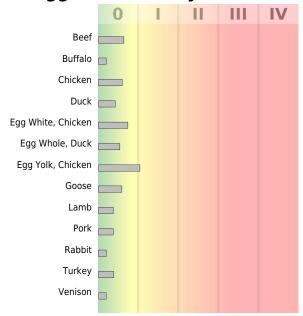
Patient: Accession #: Collected: Sex: Age: Received: Sample Type: DBS Date of Birth:

Completed:

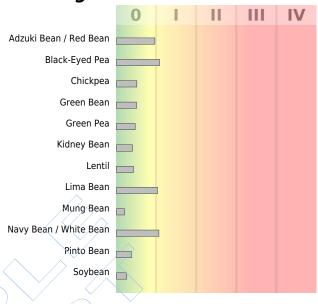
CLIA #: 50D0965661 COLA accredited

IgG [

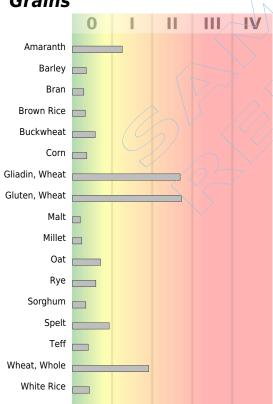
Egg/Meat/Poultry



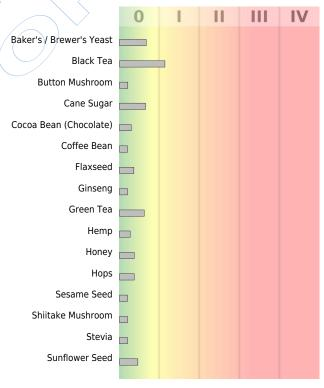
Legumes



Grains



Miscellaneous

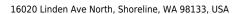


Director: Stephen Markus, MD

© US BioTek Laboratories

Reaction Class

O Vory Low	l ow	 Moderate	III High	Vory High
Very Low	Low	Moderate	High	Very High





Complete Report

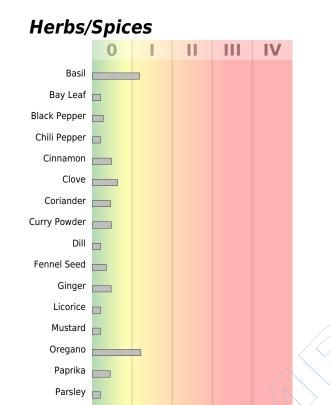
US BIOTEKLABORATORIES

Provider: Sample Report

Patient: Accession #: Collected: Sex: Age: Received: Sample Type: DBS
Date of Birth:
Completed:

IgG _____

CLIA #: 50D0965661 COLA accredited



Candida Screen



Director: Stephen Markus, MD

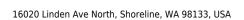
© US BioTek Laboratories

Peppermint
Rosemary
Sage
Tarragon
Thyme
Turmeric
Vanilla

Reaction Class







US BioTek

Provider: Sample Report

Patient: Sex: Sample Type: DBS
Accession #: Age: Date of Birth:
Collected: Received: Completed:

IgG _____

CLIA #: 50D0965661 COLA accredited

									COLA accred
Dairy					Vegetables (Co	ntinued)			
Antigen Name	Analyte	Class	Value	Very Low Range	Antigen Name	Analyte	Class	Value	Very Low Range
Blue Cheese	IgG	Very Low	1.22 mg/l	<2 mg/l	Radish / Daikon	IgG	Very Low	0.49 mg/l	<2 mg/l
Casein	IgG	High	8.51 mg/l	<2 mg/l	Rhubarb	IgG	Very Low	0.00 mg/l	<2 mg/l
Cheddar Cheese	IgG	Moderate	4.39 mg/l	<2 mg/l	Spinach	IgG	Very Low	1.38 mg/l	<2 mg/l
Cottage Cheese	IgG	Low	3.45 mg/l	<2 mg/l	Squash	IgG	Very Low	1.18 mg/l	<2 mg/l
Cow's Milk	IgG	High	12.40 mg/l	<2 mg/l	Sweet Potato	IgG	Low	3.80 mg/l	<2 mg/l
Goat's Milk	IgG	Low	3.97 mg/l	<2 mg/l	Tomato	IgG	Very Low	0.84 mg/l	<2 mg/l
Mozzarella Cheese	IgG	Very Low	1.04 mg/l	<2 mg/l	Turnip	IgG	Very Low	1.10 mg/l	<2 mg/l
Sheep's Milk	IgG	Low	2.24 mg/l	<2 mg/l	Wasabi	IgG	Very Low	1.52 mg/l	<2 mg/l
Swiss Cheese	IgG	Very Low	0.00 mg/l	<2 mg/l	White Potato	IgG	Very Low	1.53 mg/l	<2 mg/l
Whey	IgG	Very High	16.94 mg/l	<2 mg/l	Zucchini Squash	IgG	Very Low	1.17 mg/l	<2 mg/l
Yogurt	IgG	Moderate	4.36 mg/l	<2 mg/l	Zacciiiii Squusii	igo	very Low	1.17 1119/1	\Z 1119/1
roguit	igo	Moderate	4.50 mg/i	12 mg/i	Fruits				
Nuts/Seeds					Antigen Name	Analyte	Class	Value	Very Low
Antigen Name	Analyte	Class	Value	Very Low		-			Range
_	-			Range	Apple	lgG	Low	2.41 mg/l	<2 mg/l
Almond	IgG	Very Low	1.59 mg/l	<2 mg/l	Apricot	lgG	Very Low	0.00 mg/l	<2 mg/l
Brazil Nut	IgG	Very Low	0.00 mg/l	<2 mg/l	Banana	lgG	Very Low	0.00 mg/l	<4 mg/l
Canola Seed	IgG	Very Low	0.92 mg/l	<2 mg/l	Blackberry	lgG	Very Low	0.06 mg/l	<2 mg/l
Cashew Nut	IgG	Low	2.14 mg/l	<2 mg/l	Blueberry	lgG	Very Low	0.92 mg/l	<8 mg/l
Chestnut	IgG	Very Low	1.49 mg/l	<4 mg/l	Cantaloupe	\lgG	Very Low	1.76 mg/l	<12 mg/l
Chia Seed	IgG	Low	7.32 mg/l	<4 mg/l	Cherry	IgG	Low	2.14 mg/l	<2 mg/l
Coconut	IgG	Very Low	1.23 mg/l	<2 mg/l	Cranberry	lgG	Very Low	0.78 mg/l	<2 mg/l
Cola Nut / Kola Nut	IgG	Very Low	4.08 mg/l	<20 mg/l	Date /	lgG	Very Low	2.67 mg/l	<5 mg/l
Gingko Nut	IgG	Very Low	11.77 mg/l	<24 mg/l	Fig	lgG	Very Low	4.42 mg/l	<10 mg/l
Hazelnut	IgG	Very Low	1.11 mg/l	<2 mg/l	Gogiberry	IgG	Very Low	1.51 mg/l	<2.5 mg/l
Macadamia Nut	IgG	Very Low	0.16 mg/l	<2 mg/l	Grape	IgG	Very Low	1.80 mg/l	<4 mg/l
Peanut	IgG	Very Low	1.64 mg/l	<2 mg/l	Grapefruit	IgG	Moderate	9.00 mg/l	<2 mg/l
Pecan	IgG	Very Low	0.64 mg/l	<2 mg/l	Guava	IgG	Very Low	1.02 mg/l	<4 mg/l
Pine Nut	IgG	Very Low	1.13 mg/l	<2 mg/l	Honeydew	IgG	Very Low	0.09 mg/l	<2 mg/l
Pistachio Nut	IgG	Very Low	0.40 mg/l	<2 mg/l	Jackfruit	IgG	Very Low	0.59 mg/l	<2 mg/l
Poppy Seed	IgG	Very Low	1.66 mg/l	<2 mg/l	Kiwi	=	Very Low	2.72 mg/l	<4 mg/l
Quinoa	-		\ \/ /			IgG		•	•
,	IgG	Very Low	1.28 mg/l	<2 mg/l	Lemon	IgG	Very Low	1.01 mg/l	<2 mg/l
Safflower Seed	IgG	Very Low	0.00 mg/l	<2 mg/l	Lime	IgG	Very Low	0.63 mg/l	<4 mg/l
Walnut	IgG	Low	3.71 mg/l	<2 mg/l	Mango	IgG	Very Low	0.96 mg/l	<2 mg/l
Vegetables	(/		Olive	IgG	Very Low	0.00 mg/l	<2 mg/l
-		51	V-1	Very Low	Orange	IgG	Moderate	8.52 mg/l	<2 mg/l
Antigen Name	Analyte	Class	Value	Range	Papaya	IgG	Very Low	1.83 mg/l	<2 mg/l
Artichoke	IgG	Very Low	2.60 mg/l	<6 mg/l	Peach	IgG	Very Low	1.56 mg/l	<2 mg/l
Asparagus	IgG	Very Low	2.14 mg/l	<5 mg/l	Pear	IgG	Very Low	0.22 mg/l	<2 mg/l
Avocado	IgG	Very Low	0.10 mg/l	<2 mg/l	Persimmon	IgG	Very Low	0.26 mg/l	<2 mg/l
Bamboo Shoot	IgG	Very Low	0.76 mg/l	<4 mg/l	Pineapple	IgG	Very Low	2.02 mg/l	<8 mg/l
Beet	IgG	Low	6.25 mg/l	<2 mg/l	Plum	IgG	Very Low	0.83 mg/l	<2 mg/l
Broccoli / Brussel Sprouts	IgG	Low	7.62 mg/l	<7.5 mg/l	Raspberry	IgG	Very Low	1.89 mg/l	<2 mg/l
Burdock Root	IgG	Very Low	6.50 mg/l	<18 mg/l	Strawberry	IgG	Very Low	1.07 mg/l	<2 mg/l
Cabbage	IgG	Very Low	1.60 mg/l	<2 mg/l	Tangerine	IgG	Very Low	0.30 mg/l	<2 mg/l
Carrot	IgG	Very Low	1.43 mg/l	<2 mg/l	Watermelon	IgG	Very Low	1.41 mg/l	<4 mg/l
Cauliflower	IgG	Very Low	1.45 mg/l	<2 mg/l		.5-	,	,,	5/-
	_		-	=	Fish/Crustacea/	Mollusk			
Celery	IgG	Very Low	0.95 mg/l	<2 mg/l	Antigen Name	Analyte	Class	Value	Very Low
Cucumber	IgG	Very Low	0.59 mg/l	<2 mg/l	3	-			Range
Eggplant	IgG	Low	3.91 mg/l	<2 mg/l	Anchovy	IgG	Very Low	0.05 mg/l	<2 mg/l
Garlic	IgG	Moderate	4.74 mg/l	<2 mg/l	Bass	IgG	Very Low	0.00 mg/l	<2 mg/l
Green Bell Pepper	IgG	Very Low	1.28 mg/l	<2 mg/l	Carp	IgG	Very Low	0.00 mg/l	<2 mg/l
Horseradish	IgG	Very Low	0.09 mg/l	<2 mg/l	Catfish	IgG	Very Low	0.86 mg/l	<2 mg/l
Kale	IgG	Very Low	1.35 mg/l	<2 mg/l	Clam	IgG	Very Low	0.18 mg/l	<2 mg/l
Kelp	IgG	Very Low	6.17 mg/l	<20 mg/l	Cod	IgG	Very Low	1.09 mg/l	<2 mg/l
Leek	IgG	Very Low	0.00 mg/l	<2 mg/l	Crab	IgG	Very Low	1.85 mg/l	<2 mg/l
Lettuce	IgG	Very Low	1.23 mg/l	<2 mg/l	Eel	IgG	Very Low	0.00 mg/l	<2 mg/l
Lotus Root	IgG	Very Low	3.15 mg/l	<4 mg/l	Flounder	IgG	Very Low	0.00 mg/l	<2 mg/l
Okra	IgG	Very Low	2.39 mg/l	<5 mg/l	Halibut	IgG	Very Low	0.47 mg/l	<2 mg/l
Onion	IgG	Very Low	0.97 mg/l	<2 mg/l	Herring	IgG	Very Low	0.00 mg/l	<2 mg/l
Pumpkin	IgG	Very Low	0.94 mg/l	<2 mg/l	Lobster	IgG	Low	3.14 mg/l	<2 mg/l
	. 3 -	,	9/1		*****	.50			3







Chickpea

IgG

Very Low

1.04 mg/l

16020 Linden Ave North, Shoreline, WA 98133, USA

Provider: Sample Report

Patient: Sex:
Accession #: Age:
Collected: Received:

Sample Type: DBS Date of Birth: Completed:

IA #: 50D0965661

IgG 🔙

Conected:			Vec	eiveu:	C	mpiere	J.			
					·			CLIA #: 50D09656 COLA accredi		
Fish/Crustacea/Mo	ollusk (C	ontinue	d)		Legumes (Continu	ıed)			COLA acciet	
Antigen Name	Analyte		-, Value	Very Low	Antigen Name	Analyte	Class	Value	Very Low	
_	-			Range	-	-			Range	
Mackerel	IgG	Very Low	1.60 mg/l	<2 mg/l	Green Bean	IgG	Very Low	4.01 mg/l	<8 mg/l	
Mussel	IgG	Very Low	1.08 mg/l	<2 mg/l	Green Pea	IgG	Very Low	0.95 mg/l	<2 mg/l	
Octopus	IgG	Very Low	0.91 mg/l	<2 mg/l	Kidney Bean	IgG	Very Low	3.25 mg/l	<8 mg/l	
)yster	IgG	Very Low	4.92 mg/l	<16 mg/l	Lentil	IgG	Very Low	0.88 mg/l	<2 mg/l	
erch	IgG	Very Low	0.00 mg/l	<2 mg/l	Lima Bean	IgG	Low	2.07 mg/l	<2 mg/l	
Pike	IgG	Very Low	0.00 mg/l	<2 mg/l	Mung Bean	IgG	Very Low	0.00 mg/l	<2 mg/l	
Red Snapper	IgG	Very Low	0.53 mg/l	<2 mg/l	Navy Bean / White Bean	IgG	Low	8.01 mg/l	<7.5 mg/l	
Salmon	IgG	Very Low	0.34 mg/l	<2 mg/l	Pinto Bean	IgG	Very Low	1.55 mg/l	<4 mg/l	
Sardine	IgG	Very Low	0.00 mg/l	<2 mg/l	Soybean	IgG	Very Low	0.52 mg/l	<2 mg/l	
Scallop	IgG	Very Low	0.66 mg/l	<2 mg/l	,	.5-	,	g,.	5, .	
Sea Urchin	lgG	Very Low	0.00 mg/l	<2 mg/l	Miscellaneous					
Shrimp	lgG	Very Low	1.22 mg/l	<2 mg/l	Antigen Name	Analyte	Class	Value	Very Low	
Sole	•	•	_	<2 mg/l	-	-		1 25 //	Range	
	IgG	Very Low	0.45 mg/l		Baker's / Brewer's Yeast	IgG	Very Low	1.35 mg/l	<2 mg/l	
quid	IgG	Very Low	1.00 mg/l	<2 mg/l	Black Tea	IgG	Low	5.09 mg/l	<4 mg/l	
wordfish	IgG	Very Low	0.00 mg/l	<2 mg/l	Button Mushroom	IgG	Very Low	1.71 mg/l	<8 mg/l	
ïlapia	IgG	Very Low	0.06 mg/l	<2 mg/l	Cane Sugar	lgG	Very Low	5.26 mg/l	<16 mg/l	
rout	IgG	Very Low	0.18 mg/l	<2 mg/l	Cocoa Bean (Chocolate)	lgG	Very Low	2.34 mg/l	<8 mg/l	
una	IgG	Low	2.78 mg/l	<2 mg/l	Coffee Bean	lgG	Very Low	1.45 mg/l	<8 mg/l	
/Na					Flaxseed	lgG	Very Low	0.73 mg/l	<2 mg/l	
gg/Meat/Poultry				Vam. Lau	Ginseng	IgG	Very Low	0.00 mg/l	<2 mg/l	
Antigen Name	Analyte	Class	Value	Very Low Range	Green Tea	IgG	Very Low	4.99 mg/l	<8 mg/l	
Beef	IgG	Very Low	1.29 mg/l	<2 mg/l	Hemp	7 IgG	Very Low	2.18 mg/l	<8 mg/l	
Buffalo	lgG	Very Low	0.00 mg/l	<2 mg/l	Honey	lgG	Very Low	1.50 mg/l	<2 mg/l	
Chicken	lgG	Very Low	1.20 mg/l	<2 mg/l	Hops	lgG	Very Low	3.76 mg/l	<5 mg/l	
			_			-	•	•	_	
Duck	IgG	Very Low	0.85 mg/l	<2 mg/l	Sesame Seed	IgG	Very Low	1.23 mg/l	<8 mg/l	
Egg White, Chicken	IgG	Very Low	1.48 mg/l	<2 mg/l	Shiitake Mushroom	IgG	Very Low	4.55 mg/l	<24 mg/l	
Egg Whole, Duck	IgG	Very Low	1.09 mg/l	<2 mg/l	Stevia	IgG	Very Low	0.00 mg/l	<2 mg/l	
Egg Yolk, Chicken	IgG	Low	2.09 mg/l	<2 mg/l	Sunflower Seed	IgG	Very Low	0.93 mg/l	<2 mg/l	
Goose	IgG	Very Low	1.20 mg/l	<2 mg/l	Harba/Cnicas					
.amb	IgG	Very Low	0.74 mg/l	<2 mg/l	Herbs/Spices				Very Low	
ork	IgG	Very Low	0.76 mg/l	<2 mg/l	Antigen Name	Analyte	Class	Value	Range	
Rabbit	IgG	Very Low	0.00 mg/l	<2 mg/l	Basil	IgG	Low	10.69 mg/l	<8 mg/l	
urkey	IgG	Very Low	0.79 mg/l	<2 mg/l	Bay Leaf	IgG	Very Low	0.32 mg/l	<2 mg/l	
/enison	IgG	Very Low /	0.00 mg/l	<2 mg/l	Black Pepper	IgG	Very Low	4.09 mg/l	<15 mg/l	
	- \			\	Chili Pepper	IgG	Very Low	0.00 mg/l	<2 mg/l	
Grains					Cinnamon	lgG	Very Low	3.89 mg/l	<8 mg/l	
Antigen Name	Analyte	Class	Value	Very Low	Clove	lgG	Very Low	15.28 mg/l	<24 mg/l	
maranth	laC	Low	2.15 ma/l	Range		•	•	<u> </u>	•	
maranth	IgG	Low	3.15 mg/l	<2.5 mg/l	Coriander	IgG	Very Low	5.42 mg/l	<12 mg/l	
Barley	IgG	Very Low	0.70 mg/l	<2 mg/l	Curry Powder	IgG	Very Low	2.43 mg/l	<5 mg/l	
ran	IgG	Very Low	1.50 mg/l	<5 mg/l	Dill	IgG	Very Low	0.24 mg/l	<2 mg/l	
rown Rice	IgG	Very Low	0.65 mg/l	<2 mg/l	Fennel Seed	IgG	Very Low	1.36 mg/l	<2 mg/l	
uckwheat	IgG	Very Low	1.15 mg/l	<2 mg/l	Ginger	IgG	Very Low	5.66 mg/l	<12 mg/l	
Corn	IgG	Very Low	1.44 mg/l	<4 mg/l	Licorice	IgG	Very Low	0.69 mg/l	<4 mg/l	
Gliadin, Wheat	IgG	Moderate	6.88 mg/l	<2 mg/l	Mustard	IgG	Very Low	0.89 mg/l	<5 mg/l	
Sluten, Wheat	IgG	Moderate	6.90 mg/l	<2 mg/l	Oregano	IgG	Low	2.46 mg/l	<2 mg/l	
/alt	IgG	Very Low	0.00 mg/l	<4 mg/l	Paprika	IgG	Very Low	0.89 mg/l	<2 mg/l	
lillet	lgG	Very Low	0.97 mg/l	<4 mg/l	Parsley	IgG	Very Low	0.58 mg/l	<5 mg/l	
)at	lgG	Very Low	1.42 mg/l	<2 mg/l	Peppermint	lgG	Very Low	5.94 mg/l	<10 mg/l	
ye	lgG	Very Low	2.38 mg/l	<4 mg/l	Rosemary	lgG IgG	Very Low	0.36 mg/l	<2 mg/l	
•	-		_	•	•	•	•	•	-	
orghum	IgG	Very Low	1.39 mg/l	<4 mg/l	Sage	lgG	Very Low	0.57 mg/l	<4 mg/l	
pelt	IgG	Very Low	3.72 mg/l	<4 mg/l	Tarragon 	IgG	Low	3.38 mg/l	<2 mg/l	
eff	IgG	Very Low	1.41 mg/l	<3.5 mg/l	Thyme	IgG	Very Low	3.41 mg/l	<4 mg/l	
Vheat, Whole	IgG	Low	3.84 mg/l	<2 mg/l	Turmeric	IgG	Very Low	0.71 mg/l	<8 mg/l	
Vhite Rice	IgG	Very Low	0.87 mg/l	<2 mg/l	Vanilla	IgG	Very Low	4.71 mg/l	<28 mg/l	
_egumes					Candida Screen					
Intigen Name	Analyte	Class	Value	Very Low	Antigen Name	Analyte	Class	Value	Very Low	
dzuki Bean / Red Bean	IgG	Very Low	1.92 mg/l	Range <2 mg/l	Candida albicans	IgG	Low	45.82 mg/l	Range <25 mg/l	
lack-Eyed Pea	lgG	Low	2.17 mg/l	<2 mg/l	Carraida dibicaris	igo	LOVV	73.02 IIIg/I	~2J 1119/1	
Siack-Eyed Pea Chicknea	lgG laG	Very Low	2.17 mg/l 1.04 mg/l	<2 mg/l <2 mg/l						
.mckDea	1010	VEIVIOW	1.U4 M0/I							

<2 mg/l